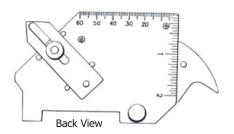
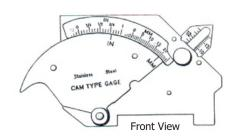
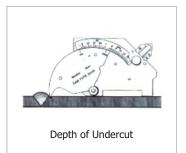
PETERS HOUSE, ORBITAL CENTRE, ICKNIELD WAY LETCHWORTH GARDEN CITY, HERTS SG6 1ET TEL: 01462 482200 FAX: 01462 482202 EMAIL: SALES@WHOLEWELD.CO.UK WEB: WWW.WHOLEWELD.CO.UK

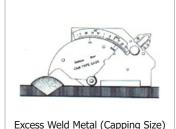
Weldability Weld Gauges - The Finest Weld Inspection Instruments

MG-8 Cam Type Weld Gauge

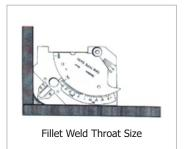


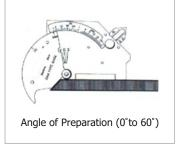










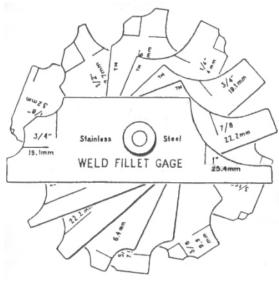


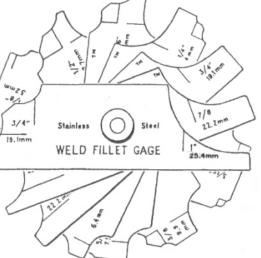


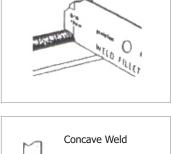
Above measurements are possible in either inches or millimeters

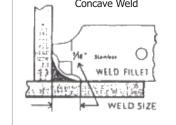
General Linear Measurements up to 2" (50mm)

MG-11 Fillet Type Weld Gauge









Permits quick and accurate measuring of the most popular weld fillet sizes in imperial: 1/8" - 1" and metric: (3.2 - 25.4mm)

All sizes and numerals are etched into the surface for clarity and easier reading.

